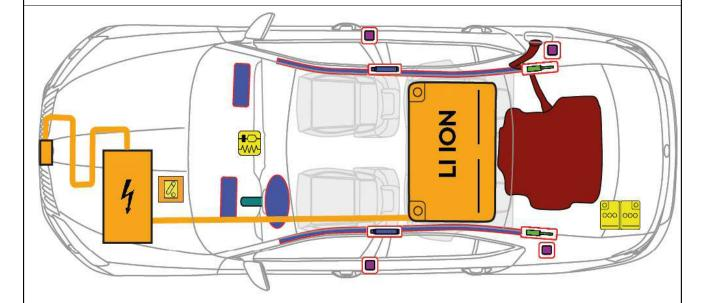
Škoda Superb Phev Hybrid (from 2019)

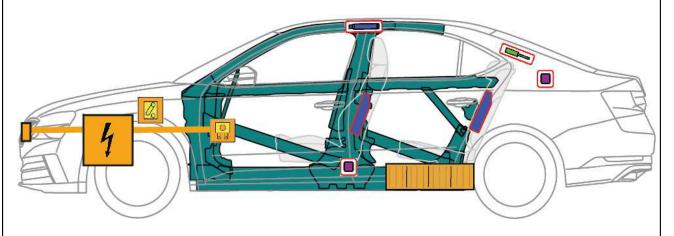




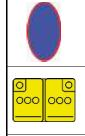








Legend



Airbag



High strength zone



SRS control unit



Li-Ion battery



LI ION

High voltage

Component



Battery low voltage



Stored gas inflator



Gas strut / Preloaded spring



Power cable



Seat belt pretensioner



Fuel tank



Fuse box disabling



Disconnect place

ID No.	Version No.	Version date	Page
TMB- 3V	05	12/2019	48

Škoda Superb Phev Hybrid (from 2019)

1. Identification / recognition

Refer to the figures on page 48 for this.



Model name **iV** on the boot lid.

2. Immobilisation / stabilisation / lifting

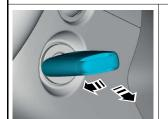


Automatic transmission

Move the selector lever into the "P" position.



Secure the vehicle using the parking brake.



1. Turn the ignition key to the "OFF" position and remove it

or



Press the Start-Stop button.



ID No.	Version No.	Version date	Page
TMB- 3V	05	12/2019	49

Škoda Superb Phev Hybrid (from 2019)

3. Disable direct hazards / safety regulations

Deactivating the vehicle's high-voltage system





Locate the disconnection point for the high-voltage system in the engine compartment









or 2.

Locate the disconnection point for the high-voltage system in the fuse box inside the passenger compartment.

Remove the cover from the fuse box and then remove the fuse with the yellow tag.

Deactivating the vehicle's on-board power supply system voltage



Using suitable tools, disconnect the 12-V on-board battery in the engine compartment from the on-board power supply system.

Disconnect the on-board battery's negative terminal (-) first, then the positive terminal (+).

4. Access to the occupants

Observe the body reinforcement information on page 48.

ID No.	Version No.	Version date	Page
TMB- 3V	05	12/2019	50

Škoda Superb Phev Hybrid (from 2019)

5. Stored energy / liquids / gases / solids







Petrol tank









High-voltage battery

6. In case of fire

Suitable fire-extinguishing agents (water, foam, powder) and fire-extinguishing procedures must be defined for different situations. Use PPE with breathing apparatus as per instructions from the incident commander.

Fire-extinguishing agents: To tackle small fires in the vehicle, use a portable fire extinguisher designed for extinguishing electrical fires, e.g. CO², dry chemical powder, or special appliances for extinguishing lithium battery fires.

To tackle a fire in a high-voltage battery, use the certified CCS COBRA high-pressure extinguishing system with the accessory for extinguishing traction batteries. The special fire-extinguishing agent is delivered using the certified CCS COBRA fire-extinguishing spray lance.

Vaporised or decomposed electrolyte can escape from the battery if the battery is heated to over 100 °C (212 °F) or exposed to fire. The dimethyl carbonate in the electrolyte is a flammable liquid and should be kept away from ignition sources.

7. In case of submersion

As per instructions from the incident commander, should there be any escaping operating fluids, use a suitable device to restrict the spread of these on the surface of the body of water.

Use insulated fabric straps to recover the vehicle from the water.

Once the vehicle has been recovered from the water, allow the water to drain from the interior. In water, there is an elevated risk of electric shock from the high-voltage system.

Then, deactivate the high-voltage system.

8. Towing / transportation / storage

Inform the recovery services about any operating fluids that might be escaping.

Caution!

High-voltage batteries may spontaneously ignite.

High-voltage batteries may reignite after the fire has been extinguished.

When the vehicle is transported and stored, the high-voltage system must always be deactivated beforehand.

Do not tow the vehicle by the drive axle (front axle). The vehicle that is to be transported must be placed on the tow truck's load bed by means of a hydraulic arm.

The vehicle can be towed with the drive axle in the air.

Park the vehicle a safe distance (at least 5 m) away from buildings and other vehicles (quarantine area). The tow truck must be equipped with a fire extinguisher and a fire blanket.

ID No.	Version No.	Version date	Page
TMB- 3V	05	12/2019	51

Škoda Superb Phev Hybrid (from 2019)

9. Important additional information



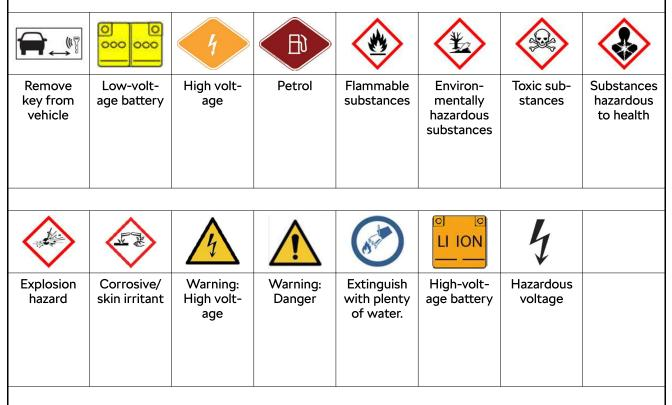
Disconnecting the vehicle from a charging station

1. Unlock the vehicle using the key or unlocking button.



2. Remove the charging plug.

10. Pictogram legend



ID No.	Version No.	Version date	Page
TMB- 3V	05	12/2019	52