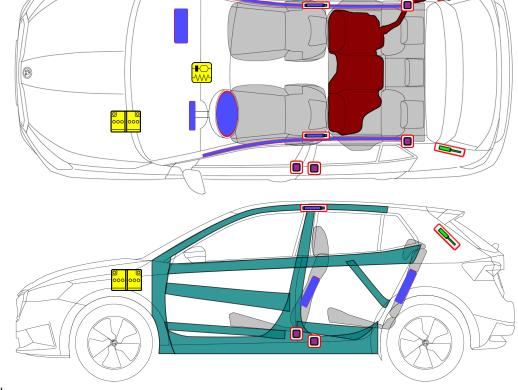
Škoda Fabia IV (from 2021)







Legend



Airbag



Stored gas inflator



Seat belt pretension-



SRS control unit



Pedestrian protection active system



Automatic rollover protection system



Gas strut / Preloaded spring

Ultra ca-

voltage

pacitor, low



High strength zone

Fuel tank



Zone requiring special attention

Gas tank



Safety valve



Battery low voltage

High volt-

pack

age battery



High voltage power cable



High voltage device that disconnects high voltage



Fuse box disabling high voltage



voltage ultra-capacitor



Fuel tank content gasoline/ ethanol

Škoda Fabia IV (from 2021)



1. Identification / recognition







2. Immobilisation / stabilisation / lifting

2A - Immobilisation / stabilisation



Automatic gearbox

- **1.** Shift selector lever into position "P".
- **2.** Secure the vehicle with the parking brake.



Manual gearbox

- **1.** Put the shift lever into neutral position.
- **2.** Secure the vehicle with the parking brake.



Turn the ignition key to the "OFF position" and remove it

or



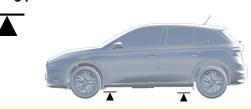
Press the START-STOP button.

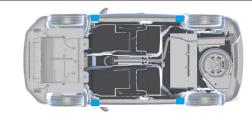


Remove the key from the vehicle.

2B - Lifting

Lifting points





3. Disable direct hazards / safety regulations

3A - Shut power off










or



- a) Locate the 12 V battery in the engine compartment, see chapter 3B.
- b) Disconnect the 12V battery from the vehicle electrical system using a suitable tool.
- 1. Disconnect the negative pole (-).
- 2. Disconnect the positive pole (+).



ID-Number	Version num- ber	Version date	Page
TMB- PJ	01	09/2021	2 of 4

Škoda Fabia IV (from 2021)



3B - Access to 12V battery









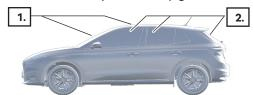


4. Access to the occupants

High strength body areas







5. Stored energy / liquids / gases / solids









50L









12V







0,43Kg

6. In case of fire















Use large amount of water.

Use appropriate protective equipment!

7. In case of submersion

After recovering the vehicle from the water, drain the water.

Use appropriate protective equipment!

8. Towing / transportation / storage

Do not tow the vehicle on the front axles.



ID-Number	Version num- ber	Version date	Page
TMB- PJ	01	09/2021	3 of 4

Škoda Fabia IV (from 2021)



10. Explanation of pictograms used

	*				B	₩	<u>^</u>	
Flamma- ble	Environ- mental hazard	Corrosives	Hazardous to the human health	Explosive	Vehicle on fuel of liquid group 2	Air-con- ditioning compo- nent	General warning sign	Lifting po- int; central support
(No. of the last o			<u></u>					
Use water to extin- guish the fire	Bonnet	Remove smart key	Device to shut down power in vehicle					

ID-Number	Version num- ber	Version date	Page
TMB- PJ	01	09/2021	4 of 4